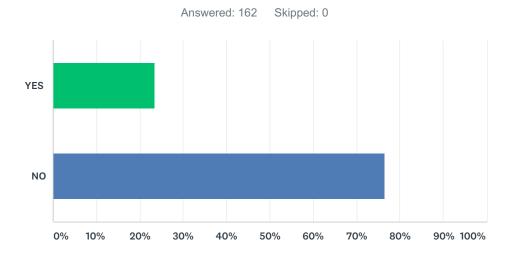
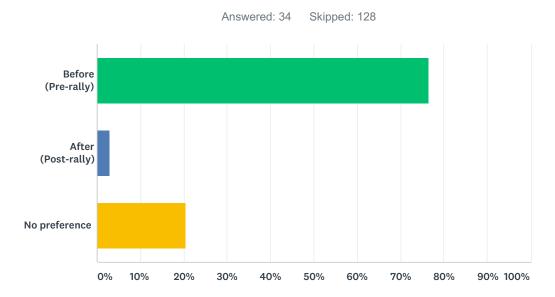
Q1 Did you attend the 2018 Roadrunner Spring Rally (pre-AOC rally)?



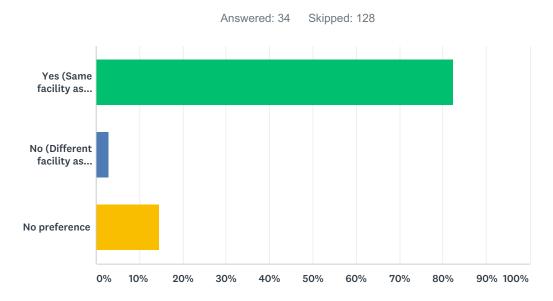
ANSWER CHOICES	RESPONSES	
YES	23.46%	38
NO	76.54%	124
TOTAL		162

Q2 Do you prefer the Spring Rally to come before or after the AOC rally?



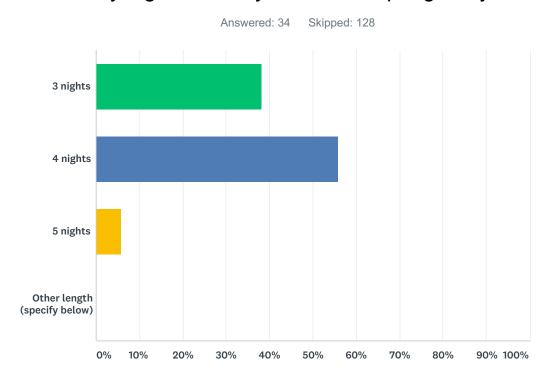
ANSWER CHOICES	RESPONSES	
Before (Pre-rally)	76.47%	26
After (Post-rally)	2.94%	1
No preference	20.59%	7
TOTAL		34

Q3 Do you prefer the Spring Rally to be at the same facility as the AOC rally?



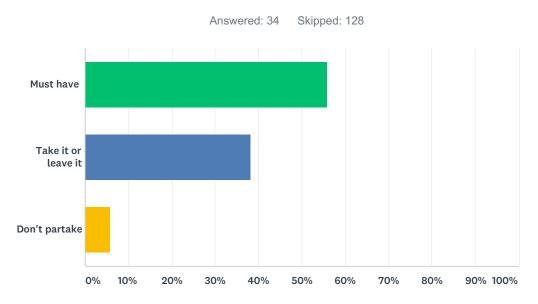
ANSWER CHOICES	RESPONSES	
Yes (Same facility as AOC)	82.35%	28
No (Different facility as AOC)	2.94%	1
No preference	14.71%	5
TOTAL		34

Q4 How many nights would you like the Spring Rally to include?



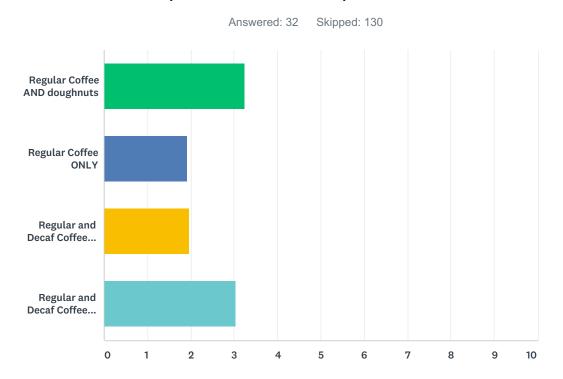
ANSWER CHOICES	RESPONSES	
3 nights	38.24%	13
4 nights	55.88%	19
5 nights	5.88%	2
Other length (specify below)	0.00%	0
TOTAL		34

Q5 How do you feel about morning coffee?



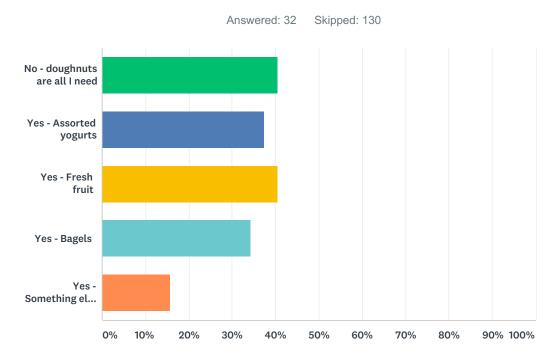
ANSWER CHOICES	RESPONSES	
Must have	55.88%	19
Take it or leave it	38.24%	13
Don't partake	5.88%	2
TOTAL		34

Q6 Rank your preference (1 to 4) for morning coffee format. 1 - most preferred 4- least preferred



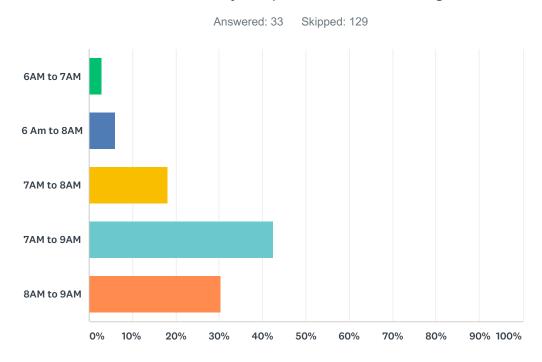
	1	2	3	4	TOTAL	SCORE
Regular Coffee AND doughnuts	41.67%	41.67%	16.67%	0.00%		
	10	10	4	0	24	3.25
Regular Coffee ONLY	13.33%	13.33%	26.67%	46.67%		
	4	4	8	14	30	1.93
Regular and Decaf Coffee ONLY	3.70%	18.52%	48.15%	29.63%		
	1	5	13	8	27	1.96
Regular and Decaf Coffee AND doughnuts	50.00%	21.88%	9.38%	18.75%		
	16	7	3	6	32	3.03

Q7 Would you like a healthier option with morning coffee? (If yes - select all that apply.)



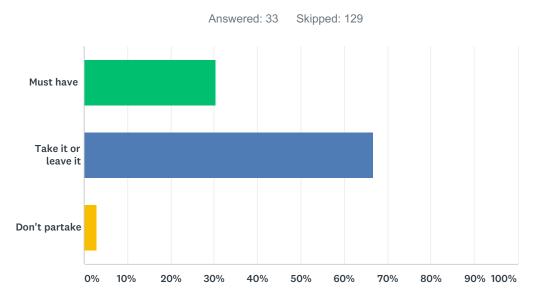
ANSWER CHOICES	RESPONSES	
No - doughnuts are all I need	40.63%	13
Yes - Assorted yogurts	37.50%	12
Yes - Fresh fruit	40.63%	13
Yes - Bagels	34.38%	11
Yes - Something else - please specify.	15.63%	5
Total Respondents: 32		

Q8 What hours do you prefer for morning coffee?



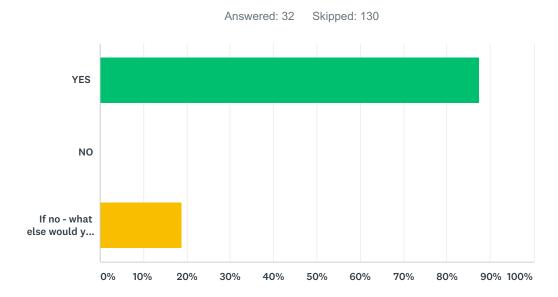
ANSWER CHOICES	RESPONSES	
6AM to 7AM	3.03%	1
6 Am to 8AM	6.06%	2
7AM to 8AM	18.18%	6
7AM to 9AM	42.42%	14
8AM to 9AM	30.30%	10
TOTAL		33

Q9 How much do you like the pancake breakfast?



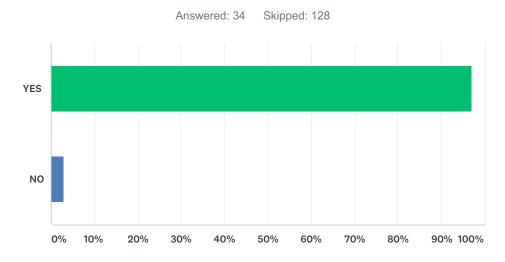
ANSWER CHOICES	RESPONSES	
Must have	30.30%	10
Take it or leave it	66.67%	22
Don't partake	3.03%	1
TOTAL		33

Q10 Was the pancake breakfast menu good? (Pancakes, sausage, regular coffee, juice)



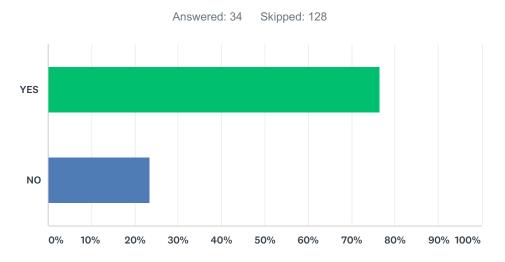
ANSWER CHOICES	RESPONSES	
YES	87.50%	28
NO	0.00%	0
If no - what else would you like to see?	18.75%	6
Total Respondents: 32		

Q11 Do you enjoy having a potluck dinner one evening?



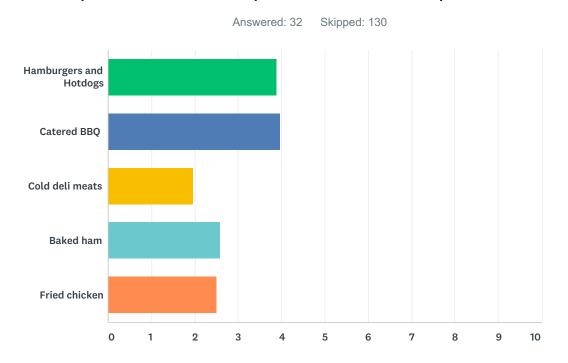
ANSWER CHOICES	RESPONSES	
YES	97.06%	33
NO	2.94%	1
TOTAL		34

Q12 Do you think the club should provide the meats for the potluck?



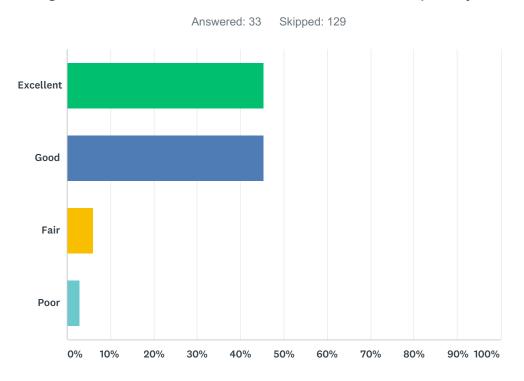
ANSWER CHOICES	RESPONSES	
YES	76.47%	26
NO	23.53%	8
TOTAL		34

Q13 If the club provides the meats, what meats do you prefer for the potluck? 1 - Most preferred 5 - least preferred



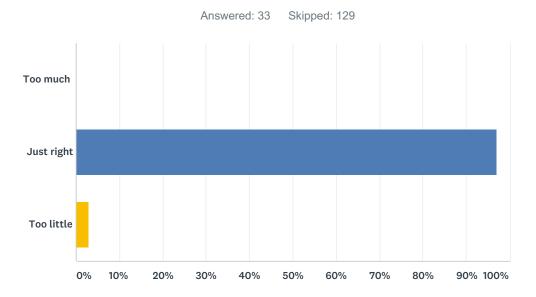
	1	2	3	4	5	TOTAL	SCORE
Hamburgers and Hotdogs	34.48%	37.93%	10.34%	17.24%	0.00%		
	10	11	3	5	0	29	3.90
Catered BBQ	43.33%	30.00%	10.00%	13.33%	3.33%		
	13	9	3	4	1	30	3.97
Cold deli meats	3.57%	0.00%	35.71%	10.71%	50.00%		
	1	0	10	3	14	28	1.96
Baked ham	13.33%	6.67%	26.67%	33.33%	20.00%		
	4	2	8	10	6	30	2.60
Fried chicken	6.45%	22.58%	16.13%	25.81%	29.03%		
	2	7	5	8	9	31	2.52

Q14 Thinking of the Sheriff's Dinner: How was the quality of the food?



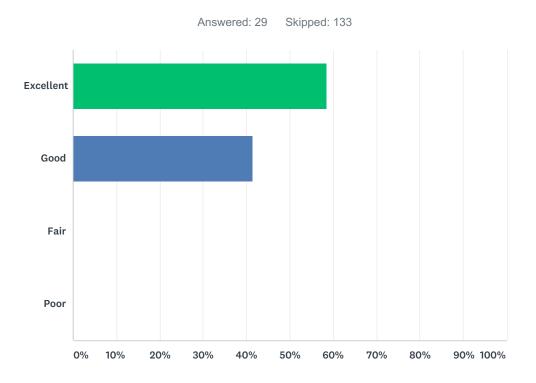
ANSWER CHOICES	RESPONSES	
Excellent	45.45%	15
Good	45.45%	15
Fair	6.06%	2
Poor	3.03%	1
TOTAL		33

Q15 Thinking of the Sheriff's Dinner: How was the quantity of the food?



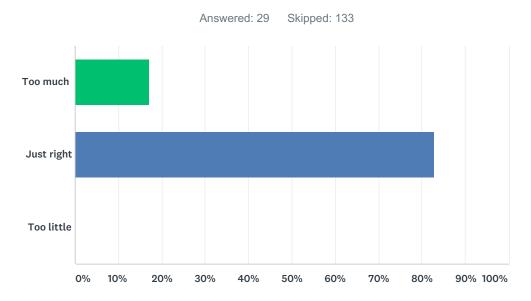
ANSWER CHOICES	RESPONSES	
Too much	0.00%	0
Just right	96.97%	32
Too little	3.03%	1
TOTAL		33

Q16 Thinking of the Chapter Dinner during the AOC:How was the quality of the food?



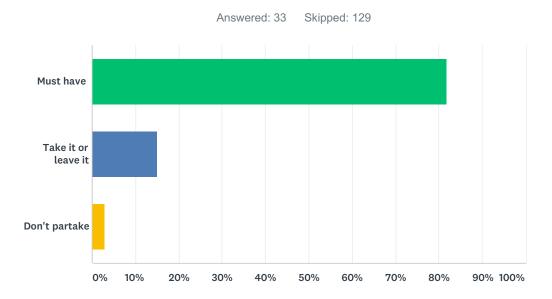
ANSWER CHOICES	RESPONSES	
Excellent	58.62%	17
Good	41.38%	12
Fair	0.00%	0
Poor	0.00%	0
TOTAL		29

Q17 Thinking of the Chapter Dinner during the AOC:How was the quantity of food?



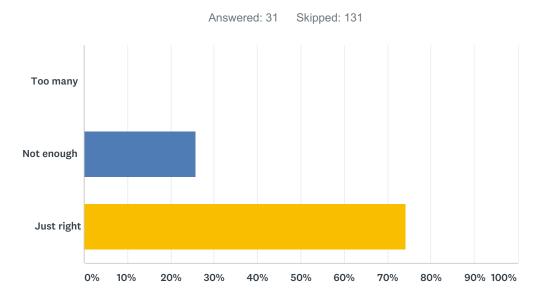
ANSWER CHOICES	RESPONSES	
Too much	17.24%	5
Just right	82.76%	24
Too little	0.00%	0
TOTAL		29

Q18 How do you feel about the evening Social Hours?



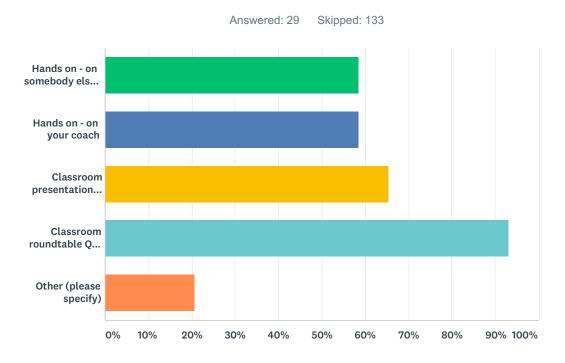
ANSWER CHOICES	RESPONSES	
Must have	81.82%	27
Take it or leave it	15.15%	5
Don't partake	3.03%	1
TOTAL		33

Q19 How was the amount or organized sessions?



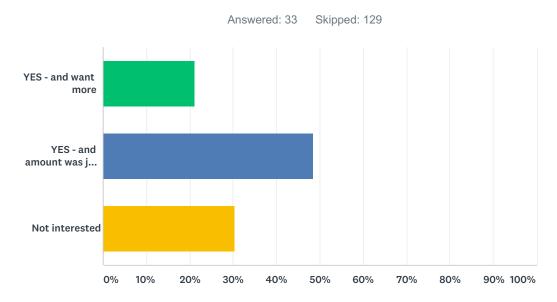
ANSWER CHOICES	RESPONSES	
Too many	0.00%	0
Not enough	25.81%	8
Just right	74.19%	23
TOTAL		31

Q20 What type of technical sessions would you prefer? (Check all that apply)



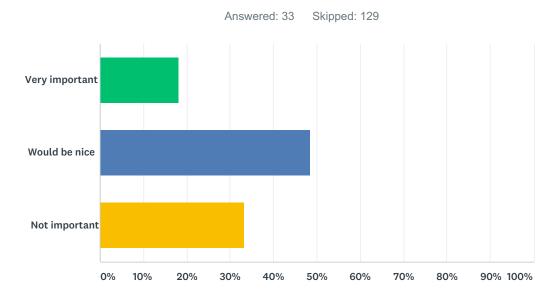
ANSWER CHOICES	RESPONSES	
Hands on - on somebody else's coach	58.62%	17
Hands on - on your coach	58.62%	17
Classroom presentation on specific topic	65.52%	19
Classroom roundtable Q&A style	93.10%	27
Other (please specify)	20.69%	6
Total Respondents: 29		

Q21 Do you enjoy craft sessions?



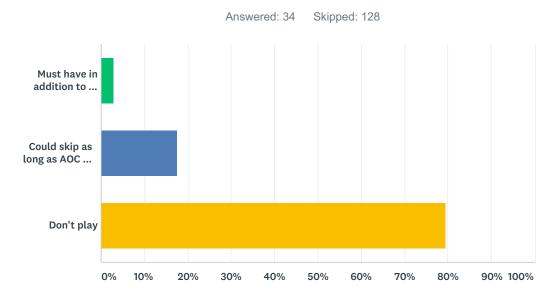
ANSWER CHOICES	RESPONSES	
YES - and want more	21.21%	7
YES - and amount was just right	48.48%	16
Not interested	30.30%	10
TOTAL		33

Q22 How important is having any vendors who may be at the AOC, at the Spring rally too?



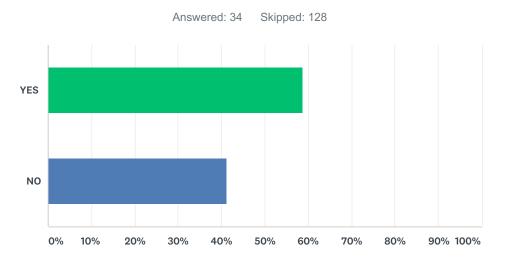
ANSWER CHOICES	RESPONSES	
Very important	18.18%	6
Would be nice	48.48%	16
Not important	33.33%	11
TOTAL		33

Q23 How important is a golf day during the Spring Rally?



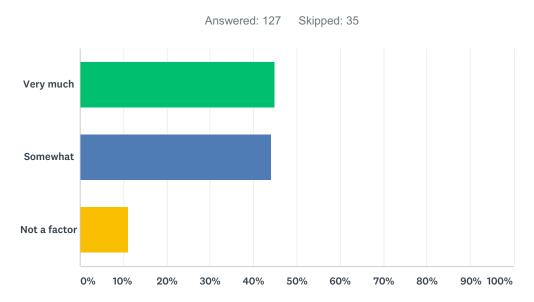
ANSWER CHOICES	RESPONSES
Must have in addition to AOC day	2.94%
Could skip as long as AOC has one	17.65%
Don't play	79.41% 27
TOTAL	34

Q24 Would you like organized tours to local attractions during the Spring Rally?



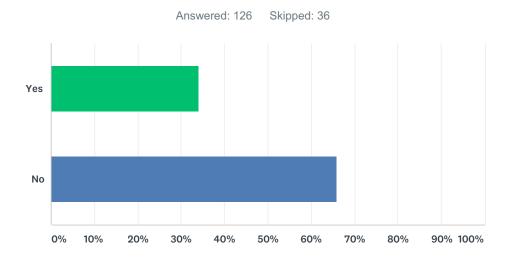
ANSWER CHOICES	RESPONSES	
YES	58.82%	20
NO	41.18%	14
TOTAL		34

Q25 For the rest of the questions: 2018 Spring Rally and AOC Rally attendance was down about 20%. We need to understand why this was. For those who didn't attend in 2018, tell us why. If you did attend in 2018, please answer thinking of your 2019 decision. In making your attendance plans, how much does location matter?



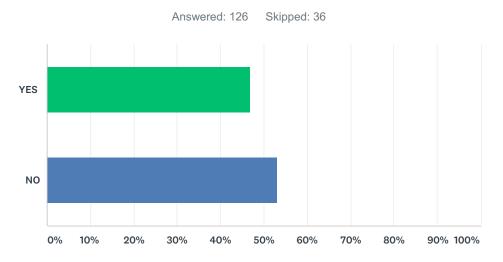
ANSWER CHOICES	RESPONSES	
Very much	44.88% 57	7
Somewhat	44.09% 56	3
Not a factor	11.02%	4
TOTAL	127	7

Q26 Is/was a California location a reason NOT to come?



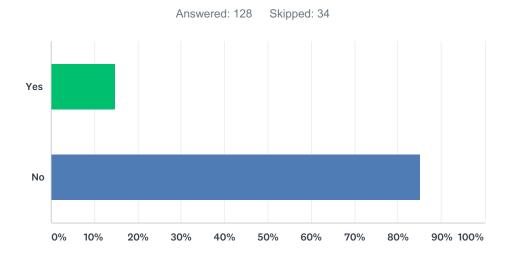
ANSWER CHOICES	RESPONSES	
Yes	34.13%	43
No	65.87%	83
TOTAL		126

Q27 Is the time of year a factor in your decision to attend?



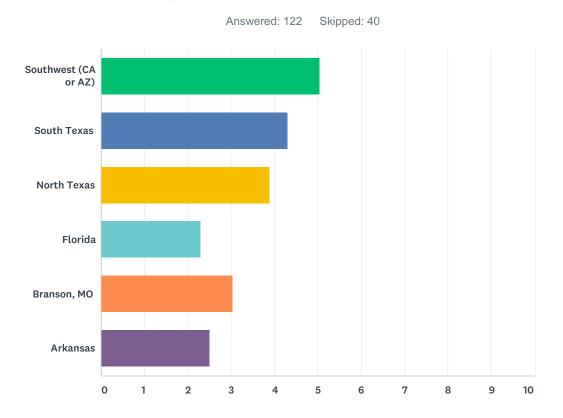
ANSWER CHOICES	RESPONSES	
YES	46.83%	59
NO	53.17%	67
TOTAL		126

Q28 Does the date of Easter figure in your rally attendance planning?



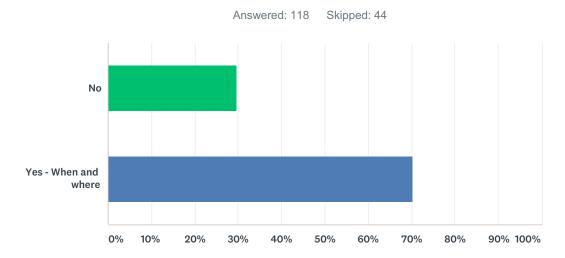
ANSWER CHOICES	RESPONSES	
Yes	14.84%	19
No	85.16%	109
TOTAL		128

Q29 Assuming a Spring timeframe, what geographic area would you prefer for a rally? 1 - Most preferred 6 - least preferred



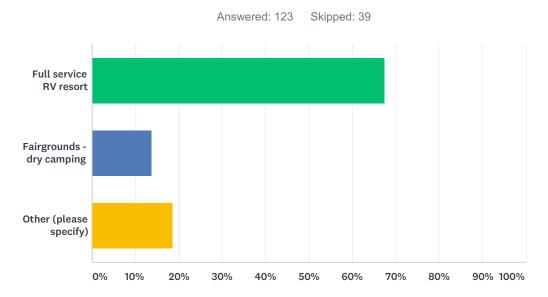
	1	2	3	4	5	6	TOTAL	SCORE
Southwest (CA or AZ)	69.49%	9.32%	2.54%	4.24%	4.24%	10.17%		
,	82	11	3	5	5	12	118	5.05
South Texas	18.27%	33.65%	25.96%	7.69%	10.58%	3.85%		
	19	35	27	8	11	4	104	4.30
North Texas	4.76%	28.57%	37.14%	16.19%	6.67%	6.67%		
	5	30	39	17	7	7	105	3.89
Florida	4.67%	6.54%	6.54%	20.56%	19.63%	42.06%		
	5	7	7	22	21	45	107	2.30
Branson, MO	3.70%	10.19%	19.44%	26.85%	31.48%	8.33%		
	4	11	21	29	34	9	108	3.03
Arkansas	3.67%	10.09%	9.17%	21.10%	23.85%	32.11%		
	4	11	10	23	26	35	109	2.52

Q30 Would you consider attending an additional Roadrunner rally some time later in the year?



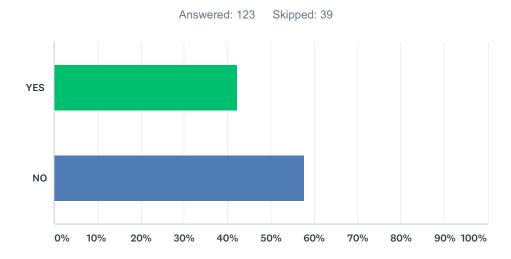
ANSWER CHOICES	RESPONSES	
No	29.66%	35
Yes - When and where	70.34%	83
TOTAL		118

Q31 What type of facility do you prefer for a rally?



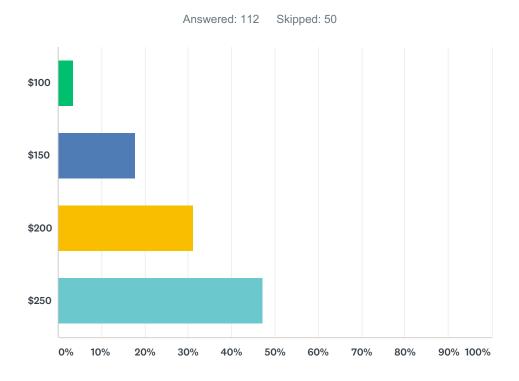
ANSWER CHOICES	RESPONSES	
Full service RV resort	67.48%	83
Fairgrounds - dry camping	13.82%	17
Other (please specify)	18.70%	23
TOTAL		123

Q32 Is cost a major factor in your decision to attend or not?



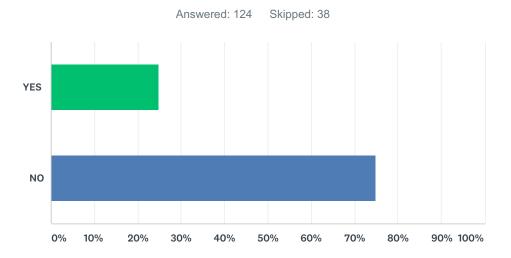
ANSWER CHOICES	RESPONSES	
YES	42.28%	52
NO	57.72%	71
TOTAL		123

Q33 What is the maximum you feel comfortable paying for the Spring Rally assuming it includes the park, and some meals?



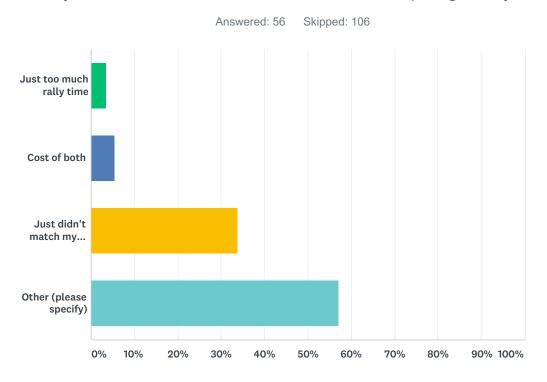
ANSWER CHOICES	RESPONSES	
\$100	3.57%	4
\$150	17.86%	20
\$200	31.25%	35
\$250	47.32%	53
TOTAL	1	112

Q34 Does the requirement of registering and paying well in advance keep you from registering early?



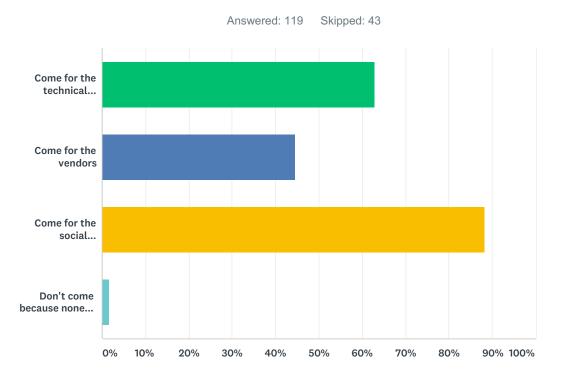
ANSWER CHOICES	RESPONSES	
YES	25.00%	31
NO	75.00%	93
TOTAL		124

Q35 If you attended the AOC but not the Spring Rally, why?



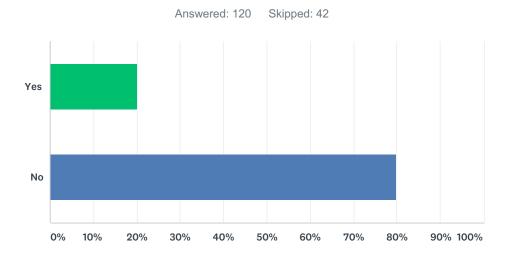
ANSWER CHOICES	RESPONSES	
Just too much rally time	3.57%	2
Cost of both	5.36%	3
Just didn't match my schedule	33.93%	19
Other (please specify)	57.14%	32
TOTAL		56

Q36 In making your decision to attend, how much does content matter?



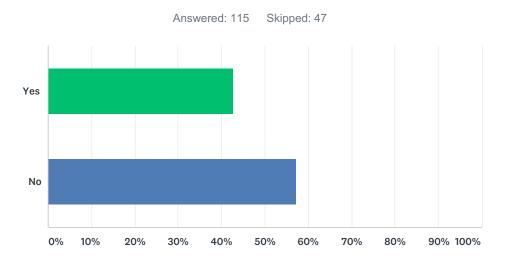
ANSWER CHOICES	RESPONSES	
Come for the technical sessions	63.03%	75
Come for the vendors	44.54%	53
Come for the social gathering	88.24%	105
Don't come because none of the rally events are for me	1.68%	2
Total Respondents: 119		

Q37 Do you attend because specific vendors are at the rally?



ANSWER CHOICES	RESPONSES	
Yes	20.00%	24
No	80.00%	96
TOTAL		120

Q38 Do you have an interest in attending Camp Freightliner at the next rally? The cost is roughly \$235 and it takes two days. More details about Camp Freightliner can be found at https://www.fcccrv.com/owners/camp-freightliner/



ANSWER CHOICES	RESPONSES	
Yes	42.61%	49
No	57.39%	66
TOTAL		115

Q39 Do you have any other comments or suggestions?

Answered: 64 Skipped: 98